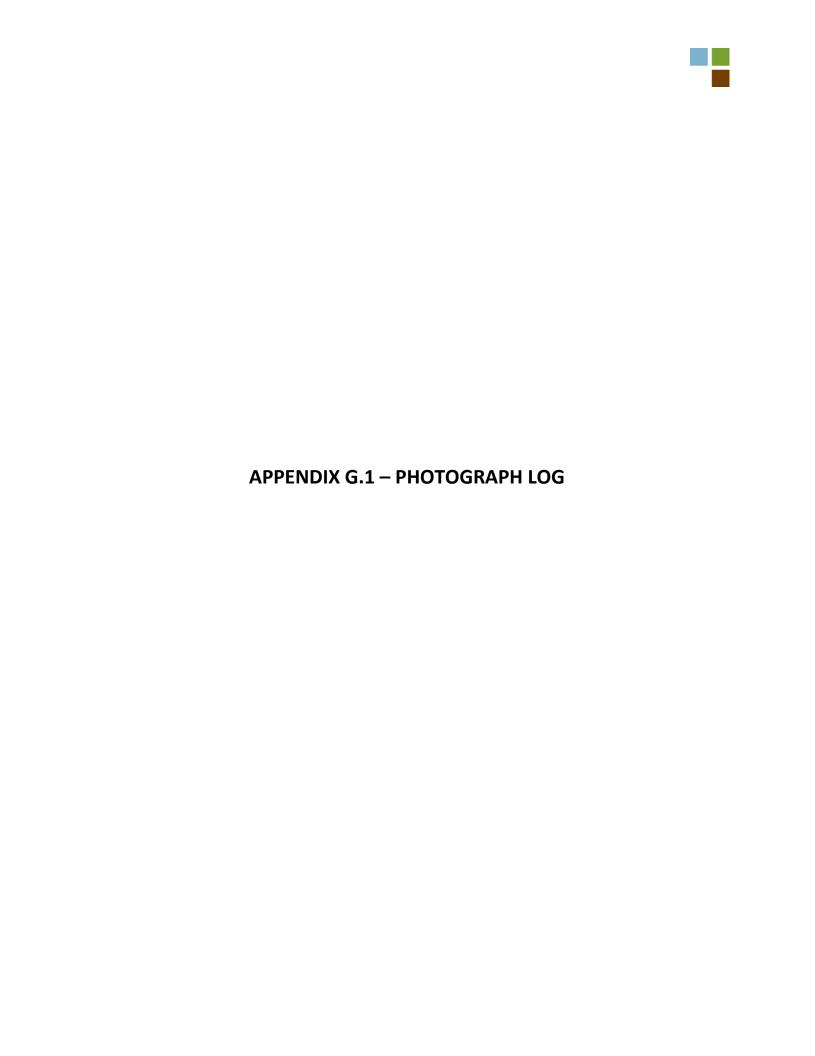
## APPENDIX G – PHOTOGRAPHIC DOCUMENTATION APPENDIX G.1 – PHOTOGRAPH LOG APPENDIX G.2 – CONSTRUCTION PHOTOGRAPHS



## Cripple Creek & Victor Gold Mining Company Squaw Gulch Valley Leach Facility Perspective. Vision. Solutions. Phase 2B Part 1 Record of Construction Photograph Log



PHOTO NUMBER	PHOTOGRAPH DESCRIPTION	DATE TAKEN	PAGE
1	SLF placement	May 12, 2020	1
2	Spreading and moisture conditioning SLF	May 18, 2020	1
3	Aerial photo of SLF placement progress	May 27, 2020	2
4	SLF compaction	June 12, 2020	2
5	Deployment of geomembrane	June 15, 2020	3
6	Phase 1 geomembrane exposure	June 15, 2020	3
7	Deployment of geomembrane	June 20, 2020	4
8	Fusion welding of geomembrane	June 22, 2020	4
9	Pressure testing a fusion welded seam	June 29, 2020	5
10	Extrusion welding of geomembrane	July 7, 2020	5
11	Vacuum testing an extrusion weld	July 9, 2020	6
12	Placement of HVSC piping	July 9, 2020	6
13	Compaction of SLF	July 10, 2020	7
14	Spreading of SLF	July 14, 2020	7
15	Anchor trench excavation	July 17, 2020	8
16	Placement of DCF	July 21, 2020	8
17	Moisture conditioning SLF	July 24, 2020	9
18	Aerial photo of Phase 2B Part 1	July 30, 2020	9
19	Building a 4' thick DCF haul road	July 31, 2020	10
20	Placement of SLF	August 1, 2020	10

## Cripple Creek & Victor Gold Mining Company Squaw Gulch Valley Leach Facility Perspective. Vision. Solutions. Phase 2B Part 1 Record of Construction Photograph Log



PHOTO NUMBER	PHOTOGRAPH DESCRIPTION	DATE TAKEN	PAGE
21	Vacuum testing an extrusion weld	August 3, 2020	11
22	Compaction of SLF	August 4, 2020	11
23	Deployment of geomembrane	August 6, 2020	12
24	Nuclear density testing	August 8, 2020	12
25	Anchor trench excavation	August 10, 2020	13
26	Spreading of DCF	August 11, 2020	13
27	Fusion welding of geomembrane	August 14, 2020	14
28	Grading SLF	August 19, 2020	14
29	Removal of DCF haul road	August 21, 2020	15
30	Backfilling permanent anchor trench	August 24, 2020	15
31	Aerial photo of Phase 2B Part 1	August 27, 2020	16
32	Anchor trench excavation	August 31, 2020	16
33	SLF loadout area	September 1, 2020	17
34	Deployment of geomembrane	September 3, 2020	17
35	Fusion welding of geomembrane	September 5, 2020	18
36	Extrusion welding of geomembrane	September 11, 2020	18
37	Spreading of DCF	September 12, 2020	19
38	DCF placement progress	September 12, 2020	19

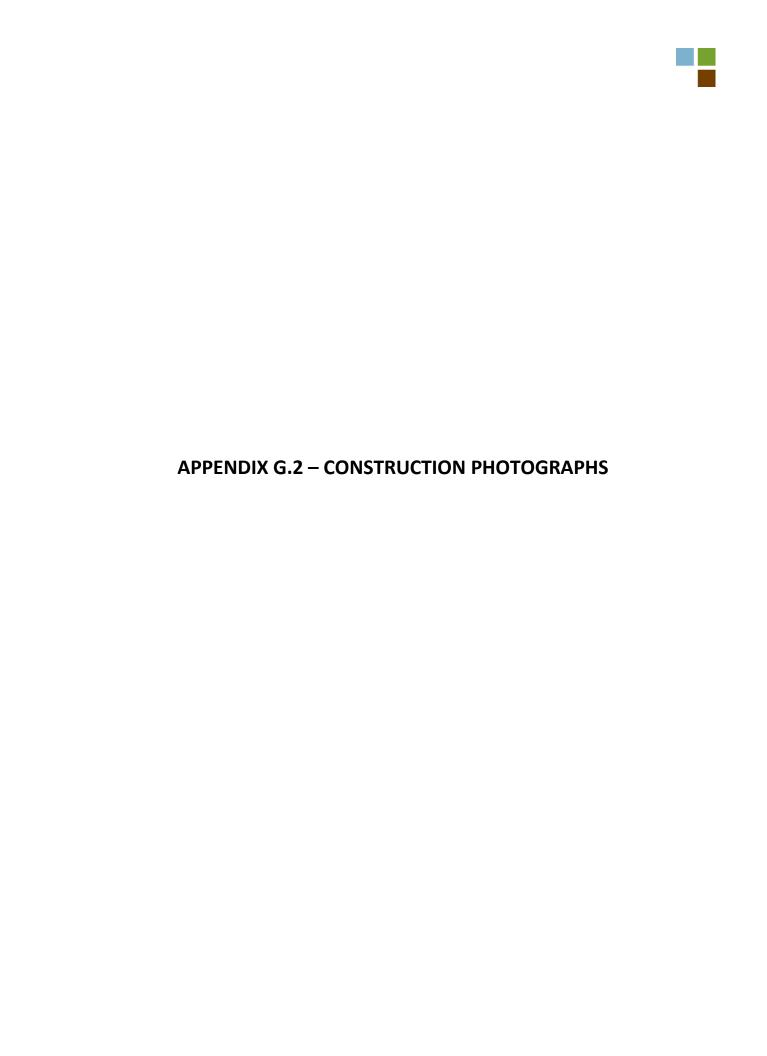




Photo 1 – SLF placement (May 12, 2020)



Photo 2 –Spreading and moisture conditioning SLF (May 18, 2020)



Photo 3 – Aerial photo of SLF placement progress (May 27, 2020)



Photo 4 – SLF compaction (June 12, 2020)



Photo 5 – Deployment of geomembrane (June 15, 2020)



Photo 6 – Phase 1 geomembrane exposure (June 15, 2020)



Photo 7 – Deployment of geomembrane (June 20, 2020)



Photo 8 – Fusion welding of geomembrane (June 22, 2020)




Photo 9 – Pressure testing a fusion welded seam (June 29, 2020)



Photo 10 – Extrusion welding of geomembrane (July 7, 2020)



Photo 11 – Vacuum testing an extrusion weld (July 9, 2020)




Photo 12 – Placement of HVSC piping (July 9, 2020)



Photo 13 – Compaction of SLF (July 10, 2020)



Photo 14 – Spreading of SLF (July 14, 2020)



Photo 15 – Anchor trench excavation (July 17, 2020)



Photo 16 – Placement of DCF (July 21, 2020)



Photo 17 – Moisture conditioning SLF (July 24, 2020)



Photo 18 – Aerial photo of Phase 2B Part 1 (July 30, 2020)



Photo 19 – Building 4' thick DCF haul road (July 31, 2020)



Photo 20 - Placement of SLF (August 1, 2020)



Photo 21 – Vacuum testing an extrusion weld (August 3, 2020)



Photo 22 - Compaction of SLF (August 4, 2020)



Photo 23 – Deployment of geomembrane (August 6, 2020)



Photo 24 - Nuclear density testing (August 8, 2020)



Photo 25 – Anchor trench excavation (August 10, 2020)



Photo 26 – Spreading of DCF (August 11, 2020)



Photo 27 – Fusion welding of geomembrane (August 14, 2020)



Photo 28 – Grading SLF (August 19, 2020)



Photo 29 – Removal of DCF haul road (August 21, 2020)



Photo 30 – Backfilling permanent anchor trench (August 24, 2020)



Photo 31 – Aerial photo of Phase 2B Part 1 (August 27, 2020)



Photo 32 – Anchor trench excavation (August 31, 2020)



Photo 33 –SLF loadout area (September 1, 2020)



Photo 34 – Deployment of geomembrane (September 3, 2020)




Photo 35 – Fusion welding of geomembrane (September 5, 2020)



Photo 36 – Extrusion welding of geomembrane (September 11, 2020)



Photo 37 – Spreading of DCF (September 12, 2020)



Photo 38 – DCF placement progress (September 12, 2020)