# COLORADO WATER CONSERVATION BOARD SEVERANCE TAX PERPETUAL BASE FUND Denver, Colorado

FINANCIAL STATEMENTS June 30, 2016, 2015 and 2014

# **TABLE OF CONTENTS**

	PAGE
ACCOUNTANTS' COMPILATION REPORT	1
BASIC FINANCIAL STATEMENTS	
Statements of Net PositionStatements of Revenue, Expenses and Changes in Net Position	
SUPPLEMENTARY INFORMATION	4
Schedules of Cash Sources and Uses	

CliftonLarsonAllen LLP CLAconnect.com

#### **ACCOUNTANTS' COMPILATION REPORT**

Board of Directors Colorado Water Conservation Board Denver, Colorado

Management is responsible for the accompanying financial statements of Colorado Water Conservation Board, Severance Tax Perpetual Base Fund, which comprise the statements of net position as of June 30, 2016, 2015 and 2014 and the related statements of revenue, expenses and changes in net position for the years then ended in accordance with the accounting principles generally accepted in the United States of America. We have performed compilation engagements in accordance with Statements on Standards for Accounting and Review Services promulgated by the Accounting and Review Services Committee of the American Institute of Certified Public Accountants. We did not audit or review the financial statements nor were we required to perform any procedures to verify the accuracy or completeness of the information provided by management. Accordingly, we do not express an opinion, a conclusion, nor provide any form of assurance on these financial statements.

Management has elected to omit substantially all of the disclosures and the statements of cash flows required by accounting principles generally accepted in the United States of America. If the omitted disclosures and statements of cash flows were included in the financial statements, they might influence the user's conclusions about Colorado Water Conservation Board, Severance Tax Perpetual Base Fund's financial position, results of operations, and cash flows. Accordingly, the financial statements are not designed for those who are not informed about such matters.

The supplementary information appearing on pages 5 and 6 is presented for purposes of additional analysis and is not a required part of the basic financial statements. The supplementary information has been compiled from information that is the representation of management. We have not audited or reviewed the supplementary information and, accordingly, do not express an opinion or provide any assurance on such supplemental information.

The financial statements of the Colorado Water Conservation Board, Severance Tax Perpetual Base Fund are intended to present the financial position of only that portion of the funds of the Colorado Water Conservation Board that is attributable to the transactions of the Colorado Water Conservation Board, Severance Tax Perpetual Base Fund.

Management has elected to omit the management's discussion and analysis information that is required to be presented for additional analysis. Such missing information, although not part of the basic financial statements, is required by the Governmental Accounting Standards Board, who considers it to be an essential part of the financial reporting for placing the basic financial statements in an appropriate operational, economic or historical context.

CliftonLarsonAllen LLP

Clifton Larson Allan LLP

Broomfield, Colorado October 14. 2016



# COLORADO WATER CONSERVATION BOARD SEVERANCE TAX PERPETUAL BASE FUND STATEMENTS OF NET POSITION June 30, 2016, 2015 and 2014

	2016	2015	2014
CURRENT ASSETS			
Cash and cash equivalents	\$ 239,492,272	\$ 246,363,160	\$ 174,010,057
Interest receivable on loans	1,992,504	2,600,356	1,956,308
Loans receivable	6,706,805	6,429,737	6,588,024
Total current assets	248,191,581	255,393,253	182,554,389
NONCURRENT ASSETS			
Loans receivable - long-term	139,492,457	138,973,949	146,893,358
Total noncurrent assets	139,492,457	138,973,949	146,893,358
Total assets	\$ 387,684,038	\$ 394,367,202	\$ 329,447,747
LIABILITIES	\$ -	\$ -	\$ -
NET POSITION			
Designated			
Designated for loans  Designated for authorized projects	139,492,457	138,973,949	146,893,358
under contract  Designated for authorized projects  Designated for authorized projects	97,418,940	27,428,425	24,011,141
not under contract	70,794,812	157,455,164	154,879,804
Designated for transfer to construction fund	10,700,000	29,500,000	-
Designated for transfer to CDPHE			10,000,000
Undesignated	- 69,277,829	41,009,664	(6,336,556)
Total net position	387,684,038	394,367,202	329,447,747
Total liabilities and net position	\$ 387,684,038	\$ 394,367,202	\$ 329,447,747

# COLORADO WATER CONSERVATION BOARD SEVERANCE TAX PERPETUAL BASE FUND STATEMENTS OF REVENUE, EXPENSES AND CHANGES IN NET POSITION Years Ended June 30, 2016, 2015 and 2014

		2016		2015		2014
OPERATING REVENUE						
Interest revenue						
Net investment income	\$	2,174,980	\$	2,205,963	\$	1,467,951
Interest earnings - loans		3,489,969		5,349,585		4,170,815
Total interest revenue		5,664,949		7,555,548		5,638,766
Other revenue						
Severance tax		16,651,887		67,872,895		60,392,518
Total operating revenue		22,316,836		75,428,443		66,031,284
OPERATING EXPENSES						
Non-Reimbursable-Agricultural Emergency Drought		-		444,594		911,279
Transfers to general and other funds		29,000,000		10,064,394		48,030,564
		29,000,000		10,508,988		48,941,843
ODEDATING INCOME (LOSS) / CHANGE						
OPERATING INCOME (LOSS) / CHANGE IN NET POSITION		(6,683,164)		64,919,455		17,089,441
NET POSITION - BEGINNING OF YEAR	;	394,367,202		329,447,747		312,358,306
NET POSITION - END OF YEAR	\$ 3	387,684,038	\$	394,367,202	\$	329,447,747

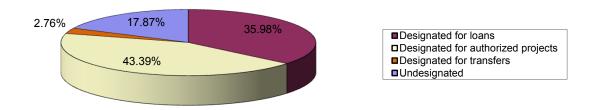
**SUPPLEMENTARY INFORMATION** 

# COLORADO WATER CONSERVATION BOARD SEVERANCE TAX PERPETUAL BASE FUND SCHEDULES OF CASH SOURCES AND USES Years Ended June 30, 2016, 2015 and 2014

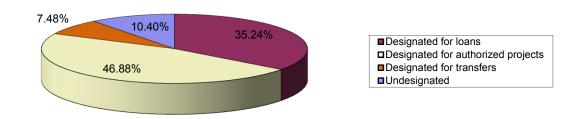
	2016	2015	2014
CASH SOURCES			
Severance tax	\$ 16,651,887	\$ 67,872,895	\$ 60,392,518
Interest received on investments	2,174,980	2,205,963	1,467,951
Interest received on loans	4,097,821	4,705,537	4,979,531
Principal received on loans	12,686,766	17,794,727	12,515,130
	35,611,454	92,579,122	79,355,130
CASH USES			
Loan disbursements to borrowers	13,482,342	9,717,031	9,379,943
Special bills	29,000,000	10,508,988	48,941,843
	42,482,342	20,226,019	58,321,786
CASH SOURCES IN EXCESS			
(SHORT) OF CASH USES	(6,870,888)	72,353,103	21,033,344
CASH AND CASH EQUIVALENTS -			
BEGINNING OF YEAR	246,363,160	174,010,057	152,976,713
CASH AND CASH EQUIVALENTS -			
END OF YEAR	\$ 239,492,272	\$ 246,363,160	\$ 174,010,057

### COLORADO WATER CONSERVATION BOARD SEVERANCE TAX PERPETUAL BASE FUND GRAPHS OF COMPONENTS OF NET POSITION June 30, 2016, 2015 and 2014

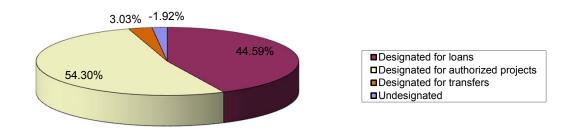
#### NET POSITION at June 30, 2016



#### NET POSITION at June 30, 2015



#### NET POSITION at June 30, 2014



\$
\$ (
\$

2016			2015	2014	
\$	139,492,457	\$	138,973,949	\$	146,893,358
	168,213,752		184,883,589		178,890,945
	10,700,000		29,500,000		10,000,000
	69,277,829		41,009,664		(6,336,556)
\$	387,684,038	\$	394,367,202	\$	329,447,747